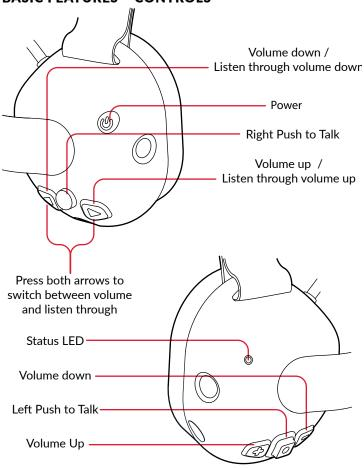
Sonetics

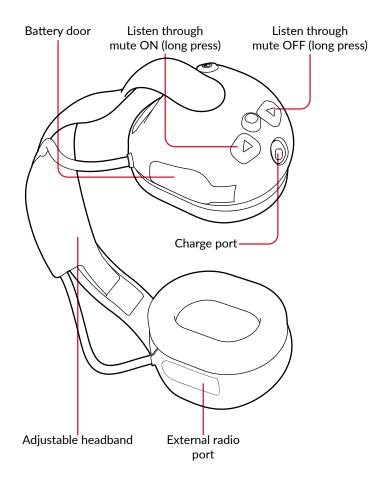


APX372 ELECTRONIC HEADSET Quick Start Guide

BASIC FEATURES – CONTROLS



BASIC FEATURES – CONTROLS



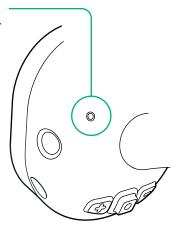
STATUS LED FUNCTIONALITY

Battery level and connection status are both shown with the status LED.

Connection Status

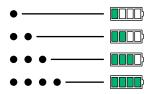
When powered on, the color of the LED flashes indicates connection status.





Battery Level

Number of pulses indicates battery charge level.



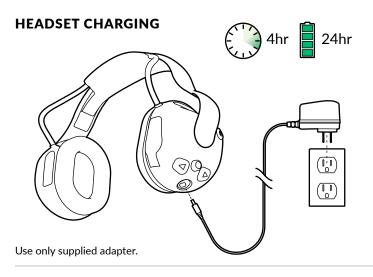
LED color will vary depending on connection type.

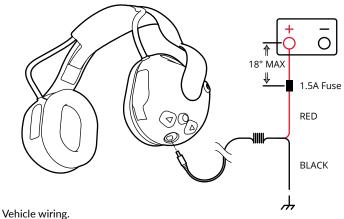
Charge Status

When plugged in, the color of the LED indicates charge state. Slow flashing indicates a charge fault.

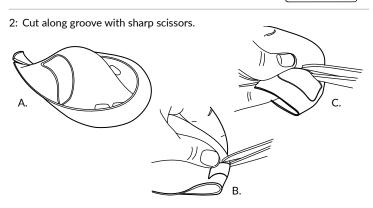


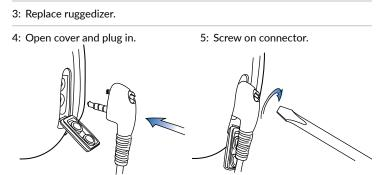
Charge fault











Section intentionally left blank.

Complete manual available at soneticscorp.com/support



www.soneticscorp.com 800-833-4558

17600 SW 65[™] Ave Lake Oswego, OR 97035 USA

© 2019 Sonetics Corporation. All Rights Reserved.

The information in this document is subject to change without notice.

No part of this document may be copied or reproduced in any form without the prior written consent of Sonetics Corporation.